Shaping Pre-induction Experiences with Students - University of Hertfordshire's Getting Ready to Study at Herts MOOC

> Atif Ahmed, Adeyemi Ogunkoya, Vivian Umossoh-Ime, Andrew Burgess & Amanda Yip



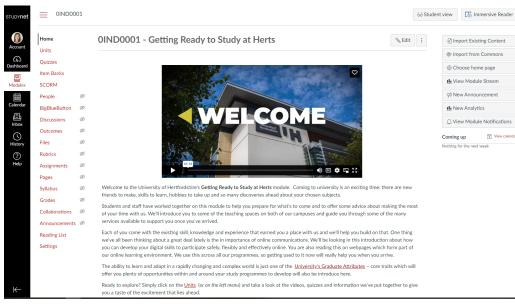
Introduction

Student onboarding experience is a key event here at Herts.

Vital to help strengthen students' sense of belonging and engagement with their learning (Woods & Homer, 2022).

Ultimately, a successful and positive onboarding experience significantly impact overall student retention.

Getting Ready to Study at Herts, (GRSH) MOOC - Overview



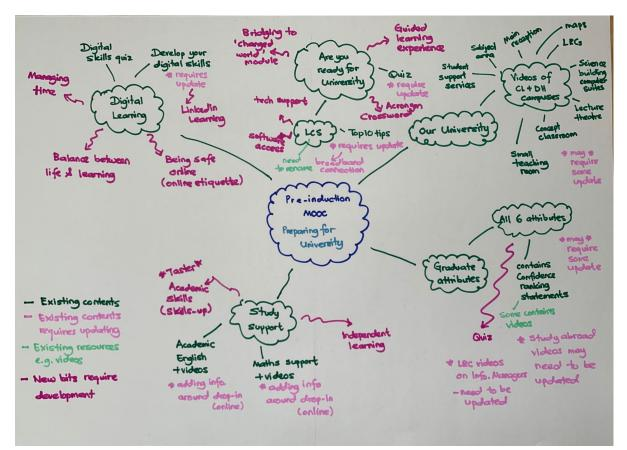
https://herts.instructure.com/courses/518

- Develop to offer tips and advice around making the most of their time at Herts.
- Introduces students to some of the teaching spaces (both formal and informal)
- Share the wealth of University central provision of services available to support students once they arrive.
- Upskilling their digital skills e.g. participate safely, flexibly and effectively online.
- Familiarising themselves with the VLE use on their programme of study

GRSH MOOC - Background

- First pilot of the MOOC developed in 2018-19
- Re-developed in 2019-20
 - Students involvement
 - Challenges during the Covid-19





GRSH Design approach and principles

- Takes a "collaborative approach to the design and creation of learning and teaching experiences" (Bovill, 2013).
- Student voice capture through feedback each academic year with current students.
- Equitable involvement of both staff and students in the co-creation of the resource/content that are relevant, important, and engaging for new students.

Examples of enhancement work



to the University of Hertfordshire's **Getting Ready to Study at Herts** module. Coming to university is an exciting time: make, skills to learn, hobbies to take up and so many discoveries ahead about your chosen subjects.

nd staff have worked together on this module to help you prepare for what's to come and to offer some advice about ne with us. We'll introduce you to some of the teaching spaces on both of our campuses and guide you through some railable to support you once you've arrived.

Independent study



Learning and teaching activities include sessions of different lengths with varying numbers of students and each program range from lectures with everyone who's studying the subject that year to seminars or workshops with 20-50 of your per where just a handful of students work closely together with a tutor.

You can see some of the learning and teaching rooms in our <u>learning spaces page</u>. Some disciplines also have specialist a simulation suites. We'll use these places alongside the online environment you are exploring now and, where needed, we online and interactive sessions alongside some recorded resources to give you the best possible experience. You may fin recordings and enhance how you learn and study is guidance useful to help you engage better with your overall learning revise for assessments and exams.

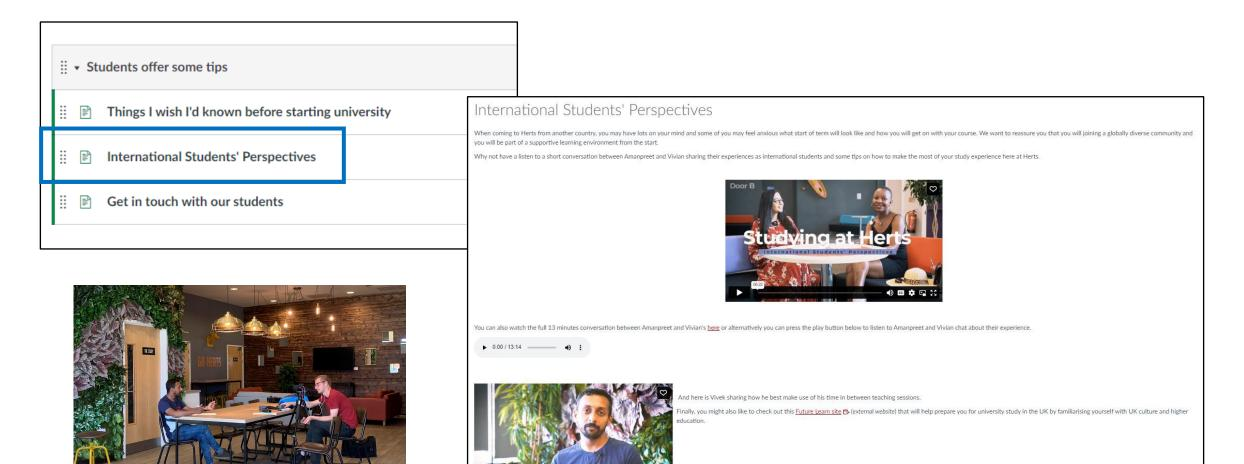
Exact teach indep

Exactly how these elements fit together will be explained by your teaching team, who'll explain about working and stayin teaching sessions, assessments and expectations for how you should study and prepare in between these. You'll no dout **independent learning** and it's worth thinking in advance about what this means.



Independent study is learning that you do in your own time. Particularly tutors will specify what it is best to read/view/do as you explore new to that as you progress through your course you'll increasingly take respor You'll build up skills of learning in your subject, you'll know how to find out your own way to understanding. Most of us are now used to Googl but, easy as it seems, it's often not the best place to start. Your tutors w and relevant things for the topics you are working on – and beginning v to sift through millions of hits from the web. There's more about this o when you're filling in your calendar to include time for this independent video sharing with you his take on independent study and ways you car learner on your course.

Examples of enhancement work



Examples of enhancement work







Next steps

- Creating a better stepping off point from the GRSH MOOC to Programme of Study
- Further enhancement work around academic skills and international student experience
- Linking the engagement with the GRSH MOOC with the University's Go Herts Award GRADUATE



References

- Bovill, C. (2013) Students and staff co-creating curricula: an example of good practice in higher education? In Dunne, E. and Owen, D. (Eds) The Student Engagement Handbook: Practice in Higher Education. Emerald.
- Collins R (2019) How to focus on student success. Wonkhe. Available at: <u>https://wonkhe.com/blogs/how-to-focus-on-student-success/</u>
- Woods, K., & Homer, D. (2022). The staff-student co-design of an online resource for pre-arrival arts and humanities students. Arts and Humanities in Higher Education, 21(2), 176–197.
 https://doi.org/10.1177/14740222211 050572